

Champion positive health outcomes and behaviors through innovative programs and community engagement

Respiratory Disease Surveillance Report Jefferson County, Missouri

Week 1: January 1, 2023 – January 7, 2023

OVERVIEW: The Jefferson County Health Department (JCHD) monitors influenza and other respiratory pathogens, including COVID-19, throughout Jefferson County, Missouri. The Jefferson County Health Department conducts influenza surveillance using passive surveillance and syndromic surveillance. Although influenza illness can occur year-round, the seasonal influenza reporting begins on the Morbidity and Mortality Weekly Report (MMWR¹) Week 40 of a given year and continues through MMWR Week 20 of the following calendar year. COVID-19 surveillance began in March 2020 and has continued year-round. COVID-19 data reflects cases that are entered into Missouri's communicable disease database. *All data and information are conditional and may change as more reports are received.*

.

¹ Data is reported in epidemiologic weeks established by the CDC's Morbidity and Mortality Weekly Report (MMWR). The MMWR week starts on a Sunday and ends on Saturday. Values for MMWR week range from 1 to 53, although most years consist of 52 weeks.

INFLUENZA SURVEILLANCE

Passive Surveillance

Table 1. Number of Laboratory-Positive² Influenza Cases by Week, Jefferson County, Missouri

CDC Reporting Week	Week Start Date	Α	В	Unknown	Total
40	10/2/2022	3	6	0	9
41	10/9/2022	12	2	0	14
42	10/16/2022	15	1	0	16
43	10/23/2022	26	4	0	30
44	10/30/2022	63	8	0	71
45	11/6/2022	123	5	0	128
46	11/13/2022	222	8	0	230
47	11/20/2022	528	7	0	535
48	11/27/2022	625	16	0	641
49	12/4/2022	570	8	0	578
50	12/11/2022	518	13	0	531
51	12/18/2022	287	10	0	297
52	12/25/2022	185	14	0	199
1	1/1/2023	64	7	0	71

Table 2. Number of Laboratory-Positive Influenza Cases by Age Group, Jefferson County, Missouri

For Cases Reported 10/2/2022- 1/7/2023

			Unknown		
Age Group	Type A	Type B	Туре	Total	% TOTAL
00 to <02	127	3	0	130	3.9%
02 to 04	263	10	0	273	8.1%
05 to 14	1101	16	0	1117	33.3%
15 to 24	477	22	0	499	14.9%
25 to 49	698	30	0	728	21.7%
50 to 64	347	17	0	364	10.9%
65+	228	11	0	239	7.1%
TOTAL	3241	109	0	3350	100.0%

² Laboratory-positive influenza includes the following test methods: rapid influenza diagnostic tests (antigen), reverse transcriptase polymerase chain reaction (RTPCR) and other molecular assays, immunofluorescence antibody staining (Direct (DFA) or Indirect (IFA)), or viral culture.

Figure 1. Percentage of Influenza Cases by Type, Jefferson County, Missouri

For Cases Reported 10/2/2022- 1/7/2023

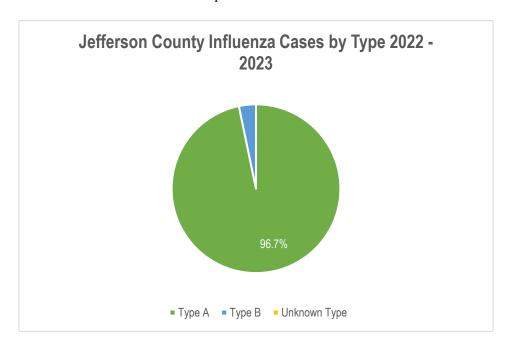
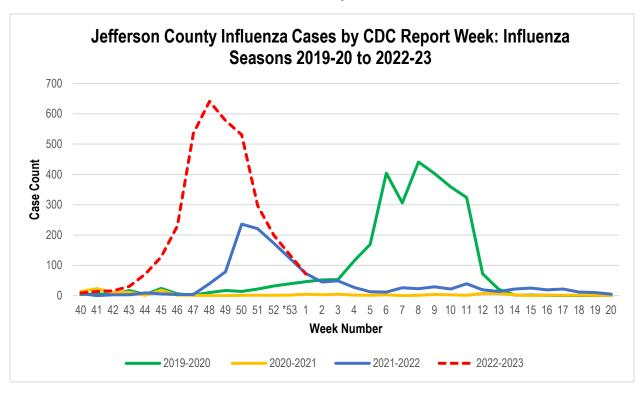


Figure 2. Number of Laboratory-Positive Influenza Cases by Week, Influenza Seasons 2019-20 to 2022-23, Jefferson County, Missouri



^{*}There were 53 weeks in 2020. The estimates for the other three years' values for the weeks 53 are the averages of weeks 52 and weeks 1.

Syndromic Surveillance

As determined by ESSENCE, Influenza-Like-Illness (ILI³) accounted for 0.00% to 3.41% of daily visits to hospital emergency departments (EDs) for Jefferson County residents during Week 1. The number of visits to local hospital EDs for ILI ranged from zero to six per day during Week 1.

ILI as a Percentage of Daily ED Visits, Jefferson County, MO

5.5
4.0
3.5
2.0
1.5
1.0
0.5
0.0

Data: Normal Data: Warning Data: Alert

Figure 3. Syndromic Surveillance for Influenza-Like-Illness (ILI) Jefferson County, Missouri

Jefferson County Influenza Outbreaks

No influenza outbreaks have been reported in Jefferson County as of Week 1.

Jefferson County Influenza Deaths⁴

Four influenza-associated deaths have been reported in Jefferson County as of Week 1.

³ ILI is defined by ESSENCE as Emergency Department chief complaints for Influenza or (FeverPlus and (Cough or SoreThroat) and not NonILIFevers).

⁴ All influenza-associated deaths became reportable in Missouri in 2016.

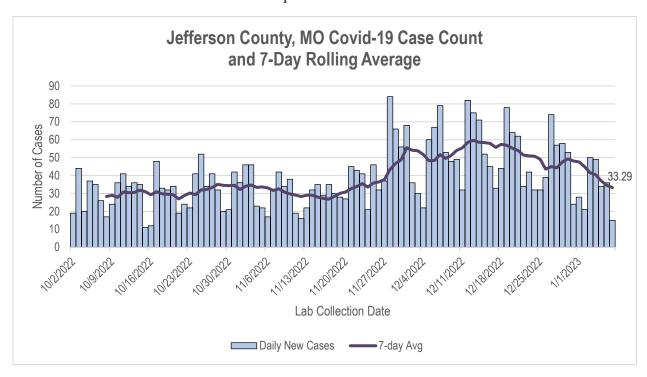
COVID-19 SURVEILLANCE

Table 3. Number of Confirmed and Probable Covid-19 Cases by Week, Jefferson County, Missouri

		Covid-19	Cumulative
CDC Reporting Week	Week Start Date	Cases	Total
40	10/2/2022	198	198
41	10/9/2022	217	415
42	10/16/2022	202	617
43	10/23/2022	242	859
44	10/30/2022	236	1095
45	11/6/2022	198	1293
46	11/13/2022	211	1504
47	11/20/2022	255	1759
48	11/27/2022	377	2136
49	12/4/2022	378	2514
50	12/11/2022	390	2904
51	12/18/2022	356	3260
52	12/25/2022	337	3597
1	1/1/2023	233	3830

Figure 4. Confirmed and Probable Covid-19 Cases by Day and 7-Day Average, Jefferson County, Missouri

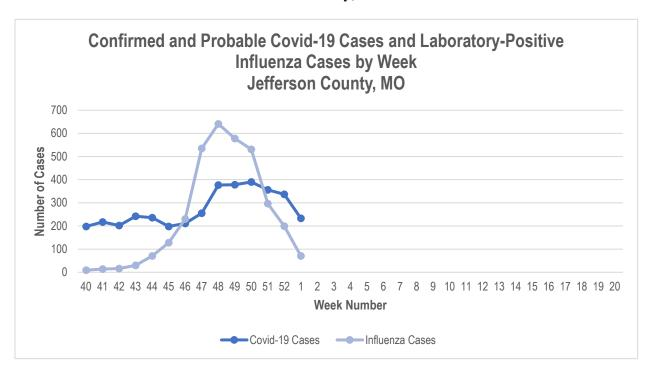
For Cases Reported 10/2/2022- 1/7/2023



Jefferson County COVID-19 Deaths

Twenty- three COVID-19 associated deaths have been reported in Jefferson County as of Week 1.

Figure 5. Simultaneous Circulation of Covid-19 and Influenza by Week,
Jefferson County, Missouri



ADDITIONAL DATA SOURCES AND INFORMATION

Jefferson County Health Department's Covid-19 Data Dashboard https://www.jeffcohealth.org/covid19-data

Centers for Disease Control and Prevention, National Influenza Surveillance: https://www.cdc.gov/flu/weekly/

Missouri Department of Health and Senior Services, Statewide Influenza Surveillance: https://health.mo.gov/living/healthcondiseases/communicable/influenza/reports.php

World Health Organization, International Influenza Surveillance: http://www.who.int/influenza/surveillance_monitoring/en/

The National Respiratory and Enteric Virus Surveillance System (NREVSS): https://www.cdc.gov/surveillance/nrevss/

Passive Surveillance

Influenza is a reportable condition in the state of Missouri. JCHD conducts passive influenza surveillance by collecting and aggregating data on all laboratory-positive influenza tests in Jefferson County residents. Passive surveillance provides information on the true burden of influenza illness in Jefferson County but is limited by variations in testing and reporting practices. If diagnostic tests are not conducted on patients presenting to health care providers with influenza-like-illness, or if test results (e.g., of rapid influenza tests) are not reported to JCHD, those persons will not be included in the passive surveillance data. Thus, passive surveillance is likely an underestimate of the true burden of influenza illness in Jefferson County. Passive surveillance helps the health department to keep track of the incidence of influenza cases in the community and facilitates early detection of potential outbreaks.

Syndromic Surveillance

JCHD uses the ESSENCE system to conduct syndromic surveillance for Influenza-Like-Illness (ILI) at Missouri hospital emergency departments (EDs). ESSENCE captures data on all ED visits in persons with chief complaints (rather than final diagnoses or positive laboratory tests) of ILI. ILI chief complaints are those which include the word "influenza" or those that the ESSENCE system parses to [fever and (cough or sore throat)]. The syndromic surveillance data presented above include all ED visits for ILI from those with a Jefferson County residential address. Data from private physicians, clinics, or urgent care centers are not included in ESSENCE. Syndromic surveillance contributes to our understanding of the burden of influenza experienced by the health care system, as well as demonstrating the relative impact over time of influenza with respect to other illnesses.